


# **DS2000XP-Power Generation**High Performance Servodrives



Customizable Integrated Axis Motion Control for Brushless Servomotors and Actuators within the Power Generation Industry

## **OVERVIEW**



Section	Page
Overview	2
Features and Benefits	3
Technical Data	4-6
Ordering Information	7

### HALF A CENTURY OF EXCELLENCE IN MOTION CONTROL

Moog has provided superior motion control solutions for the industrial marketplace for over 50 years. A leading designer and manufacturer of electric control products for over 20 years, Moog Electro-Mechanical Actuators, Servomotors, and Servodrives are known for reliability and accurate control. The Servodrive product line is a proven option for customers that need high dynamic performance and control accuracy. Moog Servodrives are user-friendly for easy installation and maintenance, and reliable for use in heavy-duty applications.

# THE DS2000XP-POWER GENERATION SERVODRIVE CONTROL SOLUTION

The DS2000XP-Power Generation Servodrive is a self-contained, fully digital stand-alone motion control drive for control of brushless servomotors and actuators in high performance closed-loop applications. It is specially designed for the power generation industry.

This Servodrive has a high performance 32-bit floating-point Motorola MPC555 RISC CPU on board to provide strong embedded real-time motion control capability. This servodrive has a unique cold plate heat dissipation design, which allows the servodrive to be installed into an explosion-proof enclosure and mounted in a high ambient temperature hazardous environment. The maximum ambient temperature could be as high as 60°C (140°F).

The DS2000XP-Power Generation Servodrive accepts a wider range of AC or DC power supply. The bus voltage could be from 60 Vdc to 300 Vdc. No auxiliary power supply is needed. A 3000 uF internal capacitor helps maintain a stable bus voltage.

The DS2000XP-Power Generation Servodrive can operate a broad range of brushless servomotors and Electro-Mechanical Actuators with resolver or encoder feedback devices. An easy access terminal strip is provided to give a quick and reliable connection to customer's host controller.

This catalog is for users with technical knowledge. To ensure that all necessary characteristics for function and safety of the system are given, the user has to check the suitability of the products described herein. The products described herei are subject to change without notice. In case of doubt, please contact Moog.

Moog is a registered trademark of Moog Inc. and its subsidiaries. Unless expressly indicated, all trademarks as indicated herein are the property of Moog Inc. and its subsidiaries. For legal notices, see www.moog.com/literature/disclaimers.

©Moog Inc. 2005. All rights reserved. All changes are reserved. For the most current information, visit www.moog.com/servomotorsandservodrives

# **FEATURES AND BENEFITS**



#### THE MOOG DS2000XP-POWER GENERATION SERVODRIVE DESIGN

The DS2000XP-Power Generation Servodrive has flexible motion control capabilities, very high performance, high resolution, absolute position feedback and built-in motion template for ease of use. It is highly customizable. This high performance servodrive is ideal on applications that require high bandwidth and very smooth motion. The DS2000XP-Power Generation features axis motion control, flexible control architecture, easy to use motion template for Electro-Mechanical Actuators and very high performance SERCOS interfaces.

#### ADVANCED CONTROL DESIGN

The DS2000XP-Power Generation Servodrive has a state-of-the-art control design. The typical three-loops basic control algorithm provides excellent torque, speed and position loop closure. In addition, Application Engineers can use the widely recognized industrial simulation and control software Simulink™/Stateflow™ (Mathworks Co.) to generate sophisticated application control model and motion sequences. These sequences are developed, tested and debugged offline on a PC. The working model is then automatically converted to real-time code and downloaded to the DS2000XP-Power Generation Servodrive. This allows for added convenience, more uptime and rapid prototyping of advanced control algorithms.

#### • FLEXIBLE CONTROL MODEL TEMPLATE

Moog has developed model-based control templates to meet specific customer and market needs. Application parameters such as stroke length, homing method, motion limits and motion profile are used to customize a template to a specific application requirement. Some of the available template features are:

- Closed-loop position and velocity control loops up to 5KHz sampling rate
- Real-time trajectory control of position, velocity and acceleration limits
- Acceleration limiting
- Home sequencing with stroke limit verification
- Emergency stop sequencing
- IT current motor torque limiting
- Position following error detection
- Digital I/O handling
- Common units for application definition (ex: inches, mm, rpm, volts)
- Application input error checking (range, polarity)
- Special control functions

#### • GRAPHICAL USER INTERFACE (GUI)

A Windows-based GUI is available to help customer access the DS2000XP-Power Generation Servodrive over the RS232 port. GUI functions include:

- Control model downloading
- System configuration parameters downloading and uploading
- Application parameters downloading and uploading
- System tuning and diagnostics
- Servodrive status and fault status monitoring
- Graphical display of data logged variables

#### DIAGNOSTICS AND TUNING

The local LCD display on the servodrive provides basic servodrive status and possible fault occurrence. It has the following functions:

- Motor automatic phasing
- Error detecting
- Basic parameter access and monitoring

#### • FIELDBUS

High-speed serial bus interfaces provide a fully digital link for receiving motion commands, providing feedback of status and initializing controller parameters.



# PERFORMANCE SPECIFICATIONS

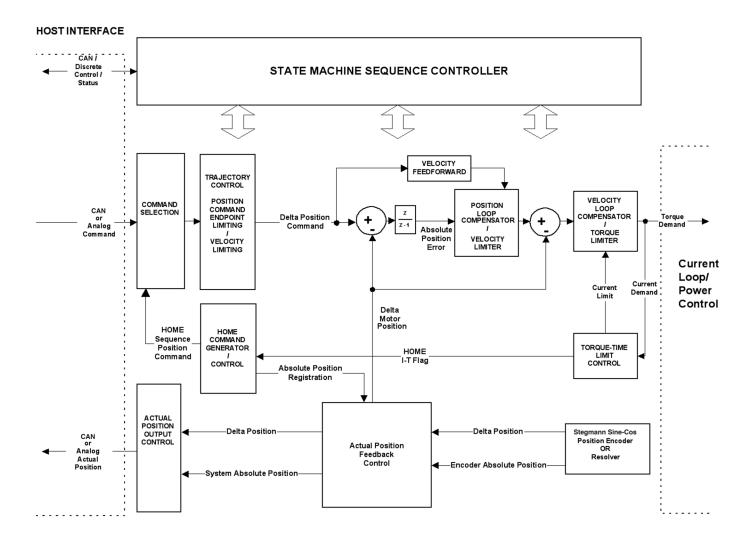
ELECTRICAL CHARACTERISTICS  Bus Voltage Range  Auxiliary Power Supply Internal Capacitor Internal Brake Resistor PWM Frequency Continuous Peak Output Current	60 Vdc to 300 Vdc 24 Vdc (optional) 3000 μF 20 Ohm/50 W (external brake resistor 33 Ohm/250 W optional) 10 kHz 14A to 42A (see chart below)
ENVIRONMENTAL DATA Operating Ambient Temperature Storage Temperature Thermal Protection	0 to 60°C -10 to +70°C 70°C to de-rating the drive
I/O INTERFACES	2 analog inputs 0-20 mA current, 14 bit DAC (0-10 V optional) 2 analog outputs 0-20 mA current, 14 bit DAC (0-10 V optional) 2 basic monitoring output (1 velocity, 1 programmable) 5 digital input, isolated 24 Vdc 3 digital output, isolated 24 Vdc 1 relay output (COM, NO, NC) 1 simulation encoder output
FIELDBUS	CANopen; SERCOS; RS485 - Modbus
MOTOR POLE RANGE	2 to 24 poles
SINUSOIDAL ENCODER RANGE	up to 24-bit resolution

Mo	odel	Output Currents			
Code	Туре	Nominal (Arms)	Max (Arms)	Peak (A)	Weight lb (kg)
G366-X 014	14/42	14	29.7	42	13.2 (6.0)
Customized models are also available with different rating					

Note: Please refer to ordering code on page 7 for complete order numbers.

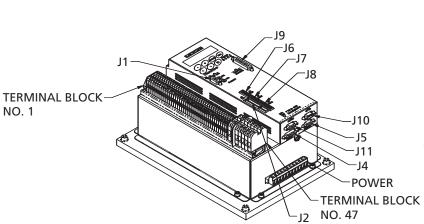


# FUNCTIONAL BLOCK DIAGRAM FOR TEMPLATE CONTROL SYSTEM





# **DS2000XP-POWER GENERATION CONNECTORS AND DESCRIPTION**



J1 **RS232 Communication** J2 Servodrive Enable and monitoring J4 Motor Encoder feedback J5 Motor Resolver feedback **Digital Input** J6 J7 **Digital Output** J9 Sin/Cos Encoder feedback (optional) J10 CAN in (or SERCOS/FireWire) J11 CAN out (or SERCOS/FireWire) POWER AC or DC power supply and motor

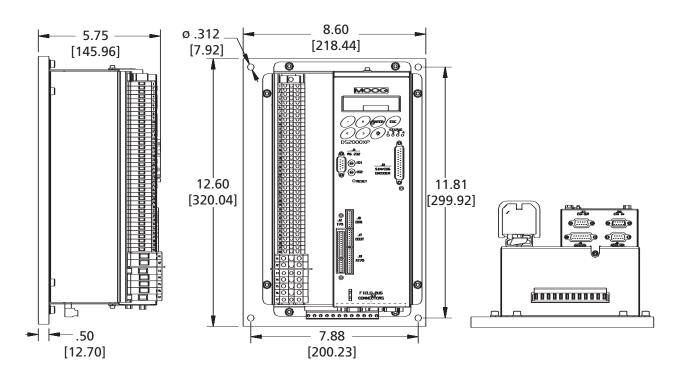
connection

# **TERMINALS**

Wiring interface to user's host controller.

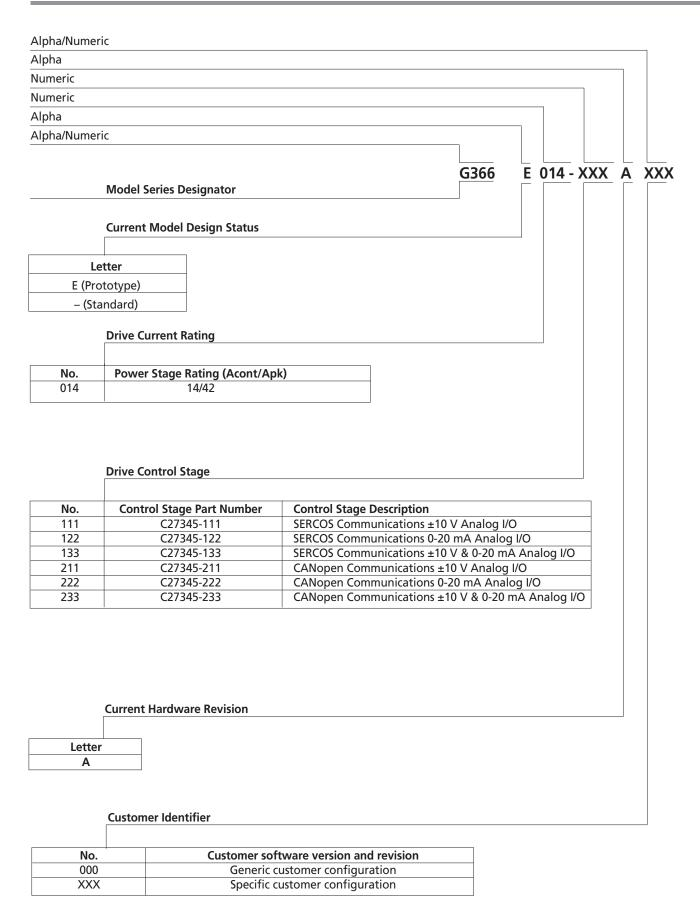
\*Internal cables from terminals to J1 to POWER connectors are not shown. Internal cables are subject to change per different applications.

# **DIMENSIONS**



# **ORDERING INFORMATION**









Italy
Japan
Korea
Luxembourg
Norway
Russia
Singapore
South Africa
Spain
Sweden
United Kingdom
USA

# MOOG

Moog Inc., Industrial Controls USA: +1-716-652-2000 Germany: +49-7031-622-0 Japan: +81-463-55-3615 For the location nearest you, visit www.moog.com/worldwide.